#### **APPENDIX 1: INSTRUMENT-PRETEST & POSTTEST**



Name / Class / No: \_\_\_\_\_

#### GRAMMAR EXERCISE: <u>PRESENT PERFECT TENSE</u>

I.	Put the verb into the correct for	rm, <u>PRESENT PERFECT</u> or <u>PAST SIMPLE</u> .
1.	I (attend, not)	any parties since I came here.
2.	Al (go)	to a party at Sally's apartment last Saturday
	night.	
3.	Bill (arrive)	here three days ago.
4.	Daniel (be)	here since the 22 <sup>nd</sup>
5.	Try not to be absent from class again	for the rest of the term. You (miss, already)
	to	o many classes. You (miss)
	two classes	last week.
6.	Last January, I (see)	snow for the first time in my life.
7.	Alex is an artist. He (draw)	many beautiful pictures in
	his lifetime. Last week he (draw)	a beautiful
	mountain scene.	
8.	I (take) s	everal tests since the beginning of this semester
9.	John (fall) as he was	crossing the street.
10.	. The night has ended, and it's dayligh	t now. The sun (rise),
	it (rise)	at 06.08.
11.	. This team	already, win) the Super Bowl competition.
12.	. Up to now, Professor Williams (give	) our class five tests.
13.	. We (live) in Washing	ton DC from 1990 to 2000.

14. He (work) \_\_\_\_\_\_ in that company for many years.

# **APPENDIX 1: INSTRUMENT-PRETEST & POSTTEST**

15. We (buy)	this car 2 years ago	and we	(drive)
it 5000 miles since then.			
16. Mr. Smith (leave)	New York la	st month and he	
(stay) here	since then.		
17. We (be)	_ in Mexico last year.		
18. I first (read)	that novel while I	was on my vacation la	st summer.
19. She says that she	(just lose) her notebo	ok.	
20. I (visit)	Chicago for many t	imes in my life.	
II. Complete the text with	the <u>present perfect</u> or th	ıe <u>past simple</u> form o	f the verbs
in the form			
I (start)	$\_$ <sup>1</sup> at this school since	4 years ago and, so far	:, I (be)
<sup>2</sup> with the	he same classmates. Last y	year I (sit)	3 with a
boy named Callum, but his famil	ly (move) just	<sup>4</sup> to Italy	•
I (get) $\5$ an ema	ail from him yesterday and	he (learn) a	already
<sup>6</sup> some Italian. H	le (not start)	<sup>7</sup> school in	Italy yet
but he (make) already _	<sup>8</sup> friends with	the boys who live in t	the street.
Callum and his parents (invi	te) just	<sup>9</sup> me to vi	sit Italy!
I'm very excited because I (be)_	never	<sup>10</sup> to another countr	y. I'm
going to start saving immediately	y!		

Score X	f	f(x)	d	d2	fd2
29	1	29	7.97	63.53	63.53
28	1	28	6.97	48.59	48.59
27	3	81	5.97	35.65	106.94
26	4	104	4.97	24.71	98.83
25	1	25	3.97	15.77	15.77
24	1	24	2.97	8.82	8.82
23	3	69	1.97	3.88	11.65
22	3	66	0.97	0.94	2.83
21	2	42	-0.03	0.00	0.00
19	1	19	-2.03	4.12	4.12
18	4	72	-3.03	9.18	36.71
17	5	85	-4.03	16.24	81.18
16	2	32	-5.03	25.29	50.59
14	1	14	-7.03	49.41	49.41
13	1	13	-8.03	64.47	64.47
12	1	12	-9.03	81.53	81.53
	34	715			724.97
		21.03			

#### • ITEM RELIABILITY

n	= 34	KR-2	1
$\overline{X}$	= 21.03	n	= 34
$S^2$	$= \mathrm{fd}^2 / \mathrm{n}$	k	= 30
	= 724.97 / 34	r	$=\frac{k}{k-1}\left(1-\frac{\overline{x}(k-\overline{x})}{k\cdot S^2}\right)$
	= 21.32		30 21.03 (30-21.03)
S	$=\sqrt{21.32}$		$=\frac{30}{29}\left(1-\frac{21.03(30-21.03)}{30.21.32}\right)$
	= 4.62		$= 1.04 (1 - \frac{188.64}{639.6})$
			= 1.04 ( 1 – 0.29 )
			= 1.04 x 0.71 = <b><u>0.74</u></b>

# • ITEM ANALYSIS

NO	F	%			
	SECTION I				
1	24	70.59%			
2	29	85.29%			
3	24	70.59%			
4	24	70.59%			
5	26	76.47%			
6	28	82.35%			
7	24	70.59%			
8	20	83.33%			
9	13	38.24%			
10	26	76.47%			
11	13	38.24%			
12	25	73.53%			
13	16	47.05%			
14	23	67.65%			
15	23	67.65%			
16	23	67.65%			
17	28	82.35%			
18	29	85.29%			
19	10	29.41%			
20	27	79.41%			
	SECTION II				
1	19	55.88%			
2	18	52.94%			
3	30	88.23%			
4	28	82.35%			

5	29	85.29%
6	30	88.23%
7	18	52.94%
8	29	85.29%
9	30	88.23%
10	19	55.88%

#### • LEVEL OF DIFFICULTY

No	U	L	U + L	F.V
		SE	ECTION I	
1	14	10	24	0.71
2	17	12	29	0.85
3	14	10	24	0.71
4	16	8	24	0.71
5	15	11	26	0.76
6	17	11	28	0.82
7	16	8	24	0.71
8	12	8	20	0.58
9	10	3	13	0.38
10	15	11	26	0.76
11	10	3	13	0.38
12	17	8	25	0.73
13	11	5	16	0.47
14	17	6	23	0.68
15	14	9	23	0.68
16	14	9	23	0.68
17	17	11	28	0.82
18	17	12	29	0.85
19	7	3	10	0.29

20	16	11	27	0.79
		SE	CTION II	
1	12	7	19	0.56
2	13	5	18	0.53
3	17	13	30	0.88
4	16	12	28	0.82
5	17	12	29	0.85
6	17	13	30	0.88
7	11	7	18	0.53
8	17	12	29	0.85
9	17	13	30	0.88
10	13	6	19	0.56

#### • DISCRIMINATING POWER

No	U	L	U - L	F.V
		SE	ECTION I	
1	14	10	4	0.24
2	17	12	5	0.29
3	14	10	4	0.24
4	16	8	8	0.47
5	15	11	4	0.24
6	17	11	6	0.35
7	16	8	8	0.47
8	12	8	4	0.24
9	10	3	7	0.42
10	15	11	4	0.24
11	10	3	7	0.42

12	17	8	9	0.53
13	11	5	6	0.35
14	17	6	11	0.65
15	14	9	5	0.29
16	14	9	5	0.29
17	17	11	6	0.35
18	17	12	5	0.29
19	7	3	4	0.24
20	16	11	5	0.29
	L	SE	CTION II	
1	12	7	5	0.29
2	13	5	8	0.47
3	17	13	4	0.24
4	16	12	4	0.24
5	17	12	5	0.29
6	17	13	4	0.24
7	11	7	4	0.24
8	17	12	5	0.29
9	17	13	4	0.24
10	13	6	7	0.41
L	1			

**CONTROL GROUP** (1)

### LESSON PLAN (1)

Subject	: English
Component	: Grammar
Class	: 3 <sup>rd</sup> grade of Junior High School
Semester	: 1 <sup>st</sup> Semester
Time allocated	: 2 x 40 minutes

#### A. Competence

- 1. Basic Competence:
  - Apply the formula of present perfect tense
  - Analyze the difference between 'just', 'for', 'since', 'yet', and 'already'
- 2. Achievement Indicator:
  - $\checkmark$  Students are able to apply the formula of present perfect tense
  - Students are able to analyze the difference between 'just', 'for', 'since'
     , 'yet', and 'already'
  - $\checkmark$  Students are able to complete the exercise with the correct form of verb

#### **B.** Learning Materials

- Power point slides of present perfect tense with 'just', 'for', 'since', 'yet' , and 'already'
- Exercise on present perfect tense with 'just', 'for', 'since', 'yet', and 'already'

#### C. Teaching Method & Techniques

- Method:
  - ✓ Grammar Translation Method
- Technique:
  - ✓ Deductive application of rule

#### **D. Reference:**

• www.web2.uvcs.uvic.ca

#### APPENDIX 3: Lesson Plan & Materials for Control Group (1) <u>TEACHER'S NOTES</u>

Topic : Present Perfect Tense

Class : 3<sup>rd</sup> grade of junior high school

Semester : 1<sup>st</sup> semester

#### I. Learning Outcomes

- Students are able to apply the formula of present perfect tense with
- Students are able to analyze the difference between 'just', 'for', 'already', 'yet', and 'since'
- Students are able to complete the exercise with the correct form of verb

#### II. Pre Instructional Activities

- $\circ$  The teacher will explain the activity for the day
- The teacher will show some examples of present perfect tense using time signals

#### III. Whilst Instructional Activities


- The teacher will explain the purpose, formulas of present perfect tense and the differences between 'just', 'for', 'already', 'yet', and 'since'
- The teacher will give another examples of present perfect tense using between 'just', 'for', 'already', 'yet', and 'since'
- The teacher will give some written exercises to the students

#### IV. Post Instructional Activities

- $\circ$  The teacher will check the exercises along with the students
- Summarize the lesson (Review)
- The teacher ends the lesson

# APPENDIX 4: Lesson Plan & Materials for Control Group (1) – Power Point Materials





Present / Now

 $\bullet$  To show an action that begin in the past and continue to the present

• To talk about something that affect / explain the present time

#### Formula

+	S + has / have + V3	• I have eaten my lunch • She has been here since 2010
-	S + has / have + not + V3	• We haven't played the game yet • He hasn't taken a bath
?	Have / has + S + V3 ?	• Have they seen a snow ? • Has it drunk the vitamin yet?

#### Time Signal

Just	A short time ago (Placed between the has/have and verb)	Andy has <u>just</u> changed the list
For	Duration of time	l have done the homework <u>for</u> 2 hours
Since	A particular time	We have worked in this company <u>since</u> 1999
Already	Something that happened earlier (Placed between the has/have and verb)	Mom has <i>already</i> cooked the rice
Yet	Something that is expected to happen (Used only in negative and interrogative sentences)	Has it stopped raining yet? I haven't eaten my vitamin yet

Questions! Choose the correct time signal and put the correct form of the verb

A: Do you know where Julia is?

B: Yes, I \_\_\_\_\_ (just/already) (see) her

### \* I've just seen her\*

A: What time will David arrive?

B : Well, actually, he \_\_\_\_\_ (already/yet) (arrive)

\*He has already arrived\*

#### **APPENDIX 4:** Lesson Plan & Materials for Control Group (1) – Power Point Materials

A: How long have you been here?

B : We \_\_\_\_\_ (be) here (since/for) 11 years.

\*We've been here for 11 years\*

A: Can you repair the bike, Greg?

B : Of course, I \_\_\_\_\_ (do) it (since/for) I was 15 years old

\*I've done it since I was 15 years old\*

A : How's your letter? \_\_\_\_\_ you \_\_\_\_\_ (send) it (yet/already)?

B: No, I \_\_\_\_\_ (not send) it (yet/ already)

\*I haven't sent it vet\*

#### ANSWER

- I have just seen Susan coming out of the cinema
   Have you finished your homework yet ?
   The train has already left
- Jeanne hasn't called her parents since last christmas I have been in England for more than 2 weeks now
- Mike has just called. The tailor hasn't finished the suit vet
- I've already spent my salary
- We've been here since 9 o'clock • It has rained for 5 hours
- Merry has kept a diary since she was 10 years old The beaver has been emblem for Canada for many years
  Yes, they have just arrived

 The police haven't found the criminal yet I've just eaten my lunch They've been married for 25 years Joanne has already left this

place Maya has worked as a singer since 1989

I haven't read it yet Ann has already watched the film twice

.

#### APPENDIX 3: Lesson Plan & Materials for Control Group (1) – Individual Test EXERCISE

#### PRESENT PERFECT with JUST, SINCE, FOR, ALREADY, and YET

Name/ Class/ No : \_\_\_\_\_

I. Answer the questions by using the right time signal and form of verb!

1	T	(inst /	for)	(see)	Susan	coming	out	of the	cinema
1.	1	Gust /	101)	(SEE)	Susan	coming	out	or the	cincina.

Answer: \_\_\_\_\_

2. \_\_\_\_\_ you \_\_\_\_\_ (finish) your homework (already / yet) ?

Answer: \_\_\_\_\_

3. The train \_\_\_\_\_ (yet / already) (leave). What are we going to do now?

Answer: \_\_\_\_\_

4. Jeanne \_\_\_\_ (not call) her parents (since / for) last Christmas.

Answer: \_\_\_\_\_

5. I \_\_\_\_ (be) in England (for / since) more than 2 weeks now.

Answer: \_\_\_\_\_

6. Mike \_\_\_\_\_ (just/since) (call). Can you call him back please?

Answer: \_\_\_\_\_

7. The tailor \_\_\_\_\_ (not finish) the suit. (already/yet)

Answer: \_\_\_\_\_

8. I \_\_\_\_ (spend) (yet/already) my salary. And it's still two weeks before the payday.

Answer: \_\_\_\_\_

9. We (be) here (for/since) 9 o'clock!

Answer: \_\_\_\_\_

10. So far, it \_\_\_\_ (rain) (since/for) 5 hours.

Answer: \_\_\_\_\_

11. The police \_\_\_\_\_ (not find) the criminal (already/yet).

Answer: \_\_\_\_\_

#### **APPENDIX 3:**

12.	I'm so full! I (just/yet) (eat) my lunch.
	Answer:
3.	They (be) married (for/since) 25 years.
	Answer:
14.	A: What time is Joanne leaving?
	B: Joanne (leave) (since/already) this place.
	Answer:
15.	Maya (work) as a singer (since/for) 1989.
	Answer:
6.	A: What's in the newspaper today?
	B: I don't know. I (not read) it (already/yet)
	Answer:
17.	Ann (watch) (just/already) the film twice.
	Answer:
18.	Merry (keep) a diary (for/since) she was 10 years old.
	Answer:
19.	The beaver (be) emblem for Canada (for/since) many years
	Answer:
20.	A: Are your friends here?
	B: Yes. They (yet/just) (arrive).
	Answer:

# **CONTROL GROUP** (2)

#### LESSON PLAN (2)

Subject	: English
Component	: Grammar
Class	: 3 <sup>rd</sup> grade of Junior High School
Semester	: 1 <sup>st</sup> Semester
Time allocated	: 2 x 40 minutes

#### A. Competence

- 1. Basic Competence:
  - Apply the forms of present perfect tense
  - Recall the forms of simple past tense
  - Compare the use of past simple and present perfect
- 2. Achievement Indicator:
  - ✓ Students are able to apply the forms of present perfect tense with the correct form of verb
  - $\checkmark$  Students are able to recall the forms of simple past tense
  - ✓ Students are able to distinguish the purpose of past simple and present perfect tense

#### **B.** Learning Materials

- Power point slides of present perfect tense and simple past tense
- Exercise on present perfect tense and simple past tense

#### C. Teaching Method & Techniques

- *Method*:
  - ✓ Grammar Translation Method
- Technique:
  - ✓ Deductive application of rule

#### **D. Reference:**

• Studying English Grammar Through Exercises Book

#### APPENDIX 4: Lesson Plan & Materials for Control Group (2) <u>TEACHER'S NOTES</u>

Topic : Present Perfect Tense

Class : 3<sup>rd</sup> grade of junior high school

Semester : 1<sup>st</sup> semester

#### I. Learning Outcomes

- Students are able to apply the forms of present perfect tense with the correct form of verb
- Students are able to recall the forms of simple past tense
- Students are able to compare the use of past simple and present perfect tense

#### II. Pre Instructional Activities

- $\circ$  The teacher will explain about the activities for the meeting.
- The teacher will ask the forms of simple past tense to the students

#### III. Whilst Instructional Activities

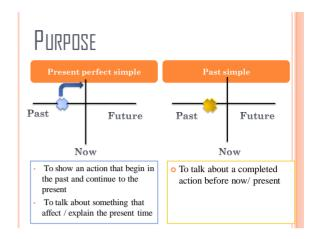
- The teacher will explain the purpose, forms, and time signal of present perfect tense and simple past tense
- The teacher will give some examples of present perfect tense and simple past tense
- The teacher will explain the differences between simple past tense and present perfect tense
- The teacher will give some pre-exercise of simple past tense compared to present perfect tense
- The teacher will give some written exercises to the students

#### IV. Post Instructional Activities


- The teacher will checked the exercises along with the students
- Summarize the lesson today (Review)
- The teacher ends the lesson

#### APPENDIX 4: Lesson Plan & Materials for Control Group (2) – Power Point Material





Present perfect simple	Past simple
<ul> <li>(+) S + has / have + V3</li> <li>I have eaten my lunch</li> <li>She has been here since 2010</li> <li>(-) S + has / have not + V3</li> <li>We haven't played the game yet</li> <li>He hasn't taken a bath</li> <li>(?) Has / have + S + V3 ?</li> <li>Have they seen a snow ?</li> <li>Has it drunk the vitamin yet?</li> </ul>	<ul> <li>(+) S + V2 / V1 (d/ed)</li> <li>I bought new clothes and shoes</li> <li>He climbed Mount Everest last year</li> <li>(-) S + did not + V1</li> <li>We didn't hear the sound</li> <li>You didn't do your homework</li> <li>(?) Did + S + V1 ?</li> <li>Did they go to supermarket?</li> </ul>



# How to Differentiate?

Is it finished ?				
Present Perfect Simple	I've seen 3 movies this week	This week has not finished yet		
Past Simple	I saw 3 movies last week	Last week has finished		
	Specific ti	me?		
	Specific ti	me?		
Present Perfect	She has already seen that	The time is not specific – we don't		
Present Perfect Simple Past Simple				

# How to Differentiate?

Emphasis on action or result?				
Present perfect simple	I have bought a new bike	I want to express that I have new bike now		
Past Simple	I bought a new bike	Just telling what I did in the past		

#### APPENDIX 4: Lesson Plan & Materials for Control Group (2) – Power Point Material



#### **APPENDIX 4:** Lesson Plan & Materials for Control Group (2) – Power Point Material

Let's Try (7) LET'S TRY (8) (walk) to work every day for the last six • When Brad was a child, he \_\_\_\_\_ (live) in Tokyo. <u>•</u> I \_ weeks! □ Answer : Lived Answer : Have walked Explanation : This action took place at a specific time in Explanation : The last six weeks means from 6 weeks the past (when Brad was a child). ago until now LET'S TRY (9) Let's Try (10) <u>o</u> I \_\_\_\_(lose) my key yesterday, so I couldn't get into • Ouch! I \_\_\_\_\_ (cut) my finger! the house. Finally, I found it in my jacket pocket. Answer : I've cut Answer : Lost □ Explanation : It just happened and it affect the present -Explanation : This action happened yesterday, and the your finger is hurt key has now been found again. Exercise's Answers EXERCISE'S ANSWERS Have stayed 11. Did they watch Lived Wrote Left ; has stayed Didn't go ; was

- Have studied 4.
- Has lived 5.
- 6. Have studied
- 7. Broke : fell
- 8. Didn't see / did not see
- 9. Did you arrive ?
- 10. Have you known

- 14. Haven't come
- 15. Has broken
- 16. Has taught
- 17. Played ; didn't like
- 18. Have you ever been
- 19. Has stopped
- 20. Did you finish

EXERCISE : PRESENT PERFECT SIMPLE vs PAST SIMPLE

NAME/ CLASS/ NO : \_\_\_\_\_

Give the correct form of the verb by using <u>PRESENT PERFECT SIMPLE</u> or <u>PAST SIMPLE</u>

1. We are now living on 72<sup>nd</sup> Street where we

\_\_\_\_\_(stay) for two years.

- James and his family \_\_\_\_\_ (live) in Washington from 1990 to 2005.
- 3. Mr. Adam \_\_\_\_\_ (leave) Los Angeles last month and

\_\_\_\_\_ (stay) in London since then.

- My teacher's name is Miss Amanda. I \_\_\_\_\_\_ (study) with her for one year.
- 5. She \_\_\_\_\_ (live) in Rio de Janeiro since 1998.
- 6. I myself \_\_\_\_\_ (study) English since 2000
- Jack \_\_\_\_\_\_ (break) his arm when he \_\_\_\_\_\_ (fall) from his horse in 2005.
- 8. We \_\_\_\_\_ (not see) you in the class last Friday.
- 9. A : When \_\_\_\_\_ you \_\_\_\_\_ (arrive) ?

B : At 10 p.m. last night

10. How long \_\_\_\_\_\_ you \_\_\_\_\_ (know) Jill? I know you see her

often.

- 11. \_\_\_\_\_\_ they \_\_\_\_\_\_ (watch) any movie last night?
- 12. Shakespeare \_\_\_\_\_ (write) more than one hundred sonnets.

#### APPENDIX 4: Lesson Plan & Materials for Control Group (2) – Individual Test

13. He \_\_\_\_\_\_\_ (not go) to Germany when he \_\_\_\_\_\_\_ (be) only 4 years old.
14. His parents \_\_\_\_\_\_\_ (not come) here for 3 months. He misses them so much.
15. Lucy \_\_\_\_\_\_\_ (break) her leg, so she can't come skiing.
16. Miss Lea \_\_\_\_\_\_\_ (teach) for 10 years and she still enjoys it.
17. She \_\_\_\_\_\_\_ (play) hockey when she was a student. But she \_\_\_\_\_\_\_ (not like) it.
18. \_\_\_\_\_\_\_ you ever \_\_\_\_\_\_\_ (be) to Florence?
19. My brother \_\_\_\_\_\_\_ (stop) smoking since he has a girlfriend.
20. When \_\_\_\_\_\_ you \_\_\_\_\_\_ (finish) your homework?

# -GOOD LUCK-

#### **APPENDIX 5:** Lesson Plan & Materials for Control Group (3)

# **CONTROL GROUP (3)**

### LESSON PLAN (3)

Subject	: English
Component	: Grammar
Class	: 3 <sup>rd</sup> grade of Junior High School
Semester	: 1 <sup>st</sup> Semester
Time allocated	: 2 x 40 minutes

#### A. Competence

- 1. Basic Competence:
  - Apply the formula of present perfect tense
  - Compare the use of past simple and present perfect
  - Distinguish the past simple tense and present perfect tense
- 2. Achievement Indicator:
  - ✓ Students are able to apply the formula of present perfect tense with the correct form of verb
  - ✓ Students are able to compare the use of past simple tense and present perfect tense
  - ✓ Students are able to distinguish the past simple and present perfect tense

#### **B.** Learning Materials

- Power point slides of present perfect tense and past simple tense
- Exercise on present perfect tense and past simple tense

#### C. Teaching Method & Techniques

- Method:
  - ✓ Grammar Translation Method
- Technique:
  - ✓ Deductive application of rule

#### **D. Reference:**

• www.englishexercises.org

#### **APPENDIX 5:** Lesson Plan & Materials for Control Group (3)

# **TEACHER'S NOTES**

- Topic : Present Perfect Tense
- Class : 3<sup>rd</sup> grade of junior high school

Semester : 1<sup>st</sup> semester

#### I. Learning Outcomes

- Students are able to apply the formula of present perfect tense with the correct form of verb
- Students are able to compare the use of past simple tense and present perfect tense
- Students are able to distinguish the past simple tense and present perfect tense

#### II. Pre Instructional Activities

- The teacher will ask the students to recall the purpose and formulas of present perfect tense
- The teacher will ask the students to recall the purpose and formulas of past simple tense
- The students will analyze and explain the difference between the example of present perfect tense and past simple tense

#### III. Whilst Instructional Activities

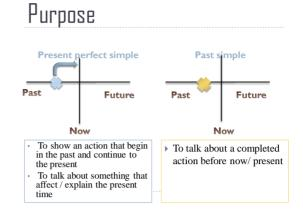
- The teacher will recall the purpose, formulas, and time signal of present perfect tense
- The teacher will give some examples of present perfect tense
- The teacher will explain the differences between past simple tense and present perfect tense
- The teacher will give some examples of past simple tense compared to present perfect tense
- $\circ$  The teacher will give some written exercises to the students

#### IV. Post Instructional Activities

- The teacher will checked the exercises along with the students
- Summarize the lesson (Review)
- The teacher ends the lesson

#### APPENDIX 5: Lesson Plan & Materials for Control Group (3)- Power Point Material





# Formula

Present perfect simple
<ul> <li>(+) S + has / have + V3</li> <li>I have eaten my lunch</li> <li>She has been here since 2010</li> <li>(-) S + has / have not + V3</li> <li>We haven't played the game yet</li> <li>He hasn't taken a bath</li> <li>(?) Has / have + S + V3 ?</li> <li>Have they seen a snow ?</li> <li>Has it drunk the vitamin yet?</li> </ul>

# Signal(s) Present perfect tense Past simple > Just > Yesterday > For > Ago > Since > In 1990 / 2003 / etc > Already > The other day > Yet > Last ...

# How to Differentiate?

Is it finished ?				
Present Perfect Simple	I've seen 3 movies this week	This week has not finished yet		
Past Simple	I saw 3 movies last week	Last week has finished		

Specific time ?				
Present Perfect She has already seen that Simple film Know when she saw the movie				
Past Simple	She saw that film on Thursday	The time is specific		

# How to Differentiate?

Present perfect simple	I have bought a new bike	I want to express that I have new bike now		
Past Simple	I bought a new bike	Just telling what I did in the past		

Ē

#### APPENDIX 5: Lesson Plan & Materials for Control Group (3)- Power Point Material

#### Let's Try

#### GAVIN'S SICK DAY

Gavin (call) \_\_\_\_\_\_ <sup>called</sup> <sup>1</sup> in sick to work on Monday. His boss was frustrated and said, "You (call) <u>have called</u> <sup>2</sup> in sick four times this month." Gavin replied, "Tm sorry. I (catch) <u>\_\_\_\_\_\_\_</u> <sup>a</sup> a cold from my son. He (start) <u>\_\_\_\_\_\_\_</u> <sup>started</sup> <sup>4</sup> daycare last month and he (be) <u>\_\_has been</u> <sup>5</sup> sick since then. I am a good employee and last year I (not take) <u>\_\_\_\_\_\_\_</u> <sup>didn't</sup> take <u>\_\_\_\_\_\_</u> <sup>6</sup> one sick day." Gavin's boss said, "It's true. You (be) <u>have been</u><sup>7</sup> a good employee. You (do) <u>have done</u><sup>8</sup> your work on time and you (bring) <u>have brought</u><sup>9</sup> the company a lot of business since the beginning."

Gavin said, "Last week I (show) <u>showed</u><sup>10</sup> Tina all the projects I have been working on. She (say) <u>said</u><sup>11</sup> she can help me. She (work) <u>has worked</u><sup>12</sup> on many similar projects since she (be) <u>was</u><sup>13</sup> hired." Gavin boss replied, "Okay. Get lots of rest and we'll see you tomorrow."

#### Answers

1.	Has had	9.	Was
2.	Happened	10.	Cost
3.	Crashed	11.	Have become
4.	Got	12.	Wasn't
5.	Yelled	13.	Drove
6.	Was	14.	Hit
7.	Have never had	15.	Have been
8.	Got	16.	Has been

Name/ Class/ No: \_\_\_\_\_

# JIM'S CAR ACCIDENT

Jim (have)	<sup>1</sup> thr	ree accidents this yea	ar. The	most re	cent
accident (happen)	2	<sup>2</sup> yesterday. A woma	an (cras	h)	
	<sup>3</sup> into his car in t	he parking lot of the	grocer	y store.	The
woman (get)	<sup>4</sup> out of he	er car and (yell)			
	$\{5}^{5}$ at Jim. She (be) _		_ <sup>6</sup> very	angry.	She
said, "I'm an excellent d	lriver. I (never have)		$^{7}$ an acc	cident b	efore.
This is your fault."					
When Jim (get)		<sup>8</sup> home, his wife (	be)		
<sup>9</sup> u	pset. She said, "It (cos	st)		_ <sup>10</sup> us \$	800 to
repair the car after your	last accident. I'm reall	ly worried that you			
	<sup>11</sup> (become) a bad driv	ver."			
Jim insisted, "It	(not be)	<sup>12</sup> m	y fault.	The ot	ner
driver (drive)	<sup>13</sup> th	nrough a stop sign ar	nd then	she (hit)	)
	<sup>14</sup> me. I (be)		<sup>15</sup> very	careful	since
the last accident. This (	(be)	<sup>16</sup> the worst day! I'n	n going	to bed!	"



# EXPERIMENT GROUP (1)

# LESSON PLAN (1)

Subject	: English
Component	: Grammar
Class	: 3 <sup>rd</sup> grade of Junior High School
Semester	: 1 <sup>st</sup> Semester
Time allocated	: 2 x 40 minutes

#### A. Competence

- 1. Basic Competence:
  - Apply the formula of present perfect tense
  - Analyze the difference between just, for, since, already, and yet
- 2. Achievement Indicator:
  - $\checkmark$  Students are able to apply the formula of present perfect tense.
  - ✓ Students are able to analyze the difference between just, for, since, already, and yet.
  - ✓ Students are able to answer the questions in the question cards in the competition stage.

#### **B.** Learning Materials

- Power point slides of present perfect tense with just, for, since, already, and yet
- Question cards for the tournament table
- Individual exercise

#### **C. Teaching Method & Techniques**

- Method:
  - ✓ Cooperative Learning
- Technique:
  - ✓ Teams-Games-Tournament (TGT)

#### **D. Reference:**

• www.web2.uvcs.uvic.ca

#### APPENDIX 6: Lesson Plan & Materials for Experimental Group (1) <u>TEACHER'S NOTES</u>

Topic : Present Perfect Tense

Class : 3<sup>rd</sup> grade of junior high school

Semester : 1<sup>st</sup> semester

#### I. Learning Outcomes

- Students are able to apply the forms of present perfect tense.
- Students are able to analyze the difference between just, for, since, and yet.
- Students are able to answer the questions in the question cards in the competition stage.

#### II. Pre Instructional Activities

- The teacher gives warming up question
- The teacher will give the students the example of present perfect tense with just, for, since, already, and yet.

#### III. Whilst Instructional Activities

- The teacher will divide the students into some groups based on their past achievement.
- The teacher will ask the students to analyze the differences between the examples.
- The teacher will ask every team to identify the form of present perfect tense and the difference between each of the time signals.
- The teacher will explain the purpose and the forms of present perfect simple and also the differences between each of the time signals.
- The teacher will give each of the student individual exercise to be done and discussed in the group.

#### IV. Post Instructional Activities

- $\circ$  The teacher will divide the students to go to their tournament tables.
- o The students will compete against each other in the tournament table
- Summarize the lesson (Review)
- The teacher ends the lesson

#### **Appendix 6: Lesson Plan & Materials for Experimental** Group (1) – Power Point Material



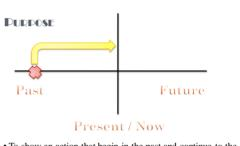
a day!	
opened since 1950.	
raduated.	

o Has your	brother	stopped	crying yet?

HOME TEAM			
TEAM 1	TEAM 2	TEAM 3	TEAM 4
22	28	4	8
30	12	27	18
9	16	36	26
15	13	29	32
TEAM 5	TEAM 6	TEAM 7	TEAM 8
34	35	2	5
20	3	21	33
24	31	19	23
6	7	10	25
TEAM 9			
1			
11			
14			
37			

#### HOME TEAM RULES

- Each team will be given a handout
- Discuss the answer in the handout together with your team-mates
- Help your team-mates to understand the material
- After the discussion time is up, you'll go to competition table against player from another group



• To show an action that begin in the past and continue to the present

• To talk about something that affect / explain the present time

#### FORMULA

+	S + has / have + V3	• I have eaten my lunch • She has been here since 2010
-	S + has / have + not + V3	• We haven't played the game yet • He hasn't taken a bath
?	Have / has + 5 + V3 ?	• Have they seen a snow ? • Has it drunk the vitamin yet?

Just	A short time ago (Placed between the has/have and verb)	Andy has <u>just</u> changed the list
For	Duration of time	I have done the homework <u>for</u> 2 hours
Since	A particular time	We have worked in this company <u>since</u> 1999
Already	Something that happened earlier (Placed between the has/have and verb)	Mom has <u>already</u> cooked the rice
Yet	Something that is expected to happen (Used only in negative and interrogative sentences)	Has it stopped raining <u>yet</u> I haven't eaten my vita <mark>min <u>yet</u></mark>

#### Appendix 6: Lesson Plan & Materials for Experimental Group (1) – Power Point Material

EXERCISE'S ANSWERS CHOOSE THE CORRECT TIME SIGNAL AND PUT THE CORRECT FORM OF THE VERB

A : Do you know where Julia is?

B: Yes, I \_\_\_\_\_ (just/already) (see) her

\* I've just seen her\*

A : What time will David arrive ?

B: Well, actually, he \_\_\_\_\_ (already/yet) (arrive)

#### \*He has already arrived\*

A : How long have you been here?

B: We \_\_\_\_\_ (be) here (since/for) 11 years.

#### \*We've been here for 11 years\*

A : Can you repair the bike, Greg?

B : Of course, I \_\_\_\_\_ (do) it (since/for) I was 15 years old

<u>\*I've done it since I was 15</u> <u>years old\*</u>

A : How's your letter? \_\_\_\_ you \_\_\_\_ (send) it (yet/ already) ?

B : No, I \_\_\_\_\_ (not send) it (yet/ already)

<u>\*Have you sent it yet?\*</u> <u>\*I haven't sent it yet\*</u> A : Let's eat! I'm hungry.

B : Sorry, but I can't. I \_\_\_\_\_ (eat) (already/ yet) my lunch.

<u>\*I've eaten my lunch\*</u>

#### Appendix 6: Lesson Plan & Materials for Experimental Group (1) – Power Point Material

A : Do you see Greg?

B: Oh! I \_\_\_\_\_ (speak) (just/ already) to him.

\*I've just spoken to him\*

A : Where is Lara?

B : She's still eating. She \_\_\_\_ (eat) (for/since) 1 hour.

#### \*She has eaten for 1 hour\*

A: I don't understand this part.

B : So do I, although I \_\_\_\_\_(study) (for/since) yesterday

#### \*I've studied since yesterday\*

A: \_\_\_\_he \_\_\_\_ (sing) the song (yet/ already) ?

B: No, he \_\_\_\_(not sing) the song (yet/ already).

# \*Has he sung the song yet?\* \*He hasn't sung the song yet\*

Table 1	Table 2	Table 3	Table 4	Table 5
22	34	1	18	33
28	35	30	20	11
4	2	12	3	9
8	5	27	21	16
Table 6	Table 7	Table 8	Table 9	
36	19	13	7	1
26	23	29	10	1
24	14	32	25	1
31	15	6	37	1

#### COMPETITION RULES

- On your competition table there are 20 question cards
- Pick one card and read the question aloud
- Answer the question. If you think the answer is incorrect, you can challenge it
- The answer is at the back of your card
- Student who answered the question correctly should keep the card
- ${\rm \circ}$  In the end of competition, count how many cards that you've collected

# APPENDIX 6: Lesson Plan & Materials for Experimental Group (1) – Home Team Exercise

# HOME-TEAM EXERCISE

#### Team: \_\_\_\_\_

Choose the correct time signal and write the right form of the verb!

1.	A : Do you know where Julia is?	
	B: Yes, I	(just/already)
	(see) her	
2.	A : What time will David arrive ?	
	B : Well, actually, he	
	(already/yet) (arrive)	
3.	A : How long have you been here?	
	B : We	(be) here (since/for)
	11 years.	
4.	A : Can you repair the bike, Greg?	
	B : Of course, I	(do) it (since/for) I was 15
	years old	
5.	A : How's your letter? you	(send) it (yet/ already) ?
	B : No, I	(not send) it (yet/
	already)	
6.	A : Let's eat! I'm hungry.	
	B : Sorry, but I can't. I	(eat) (already/ yet)
	my lunch.	
7.	A : Do you see Greg?	
	B : Oh! I	(speak) (just/
	already) to him.	

#### **APPENDIX 6:**

Lessor	Plan & Materials for Experiment	al Group (1) – Home Team Exercise
8.	A : Where is Lara?	
	B : She's still eating. She	(eat)
	(for/since) 1 hour.	
9.	A : I don't understand this part.	
	B : So do I, although I	(study) (for/since)
	yesterday	
10.	A : he	_(sing) the song (yet/ already) ?
	B : No, he	(not sing) the song (yet/
	already).	

APPENDIX 6: Lesson Plan & Materials for Experiment	al Group (1) – Question Cards
QUESTION 1	QUESTION 2
Choose the right time signal and correct the	Choose the right time signal and correct the
form of the verb!	form of the verb!
I (just/for) (see)Susan coming	you (finish) your
out of the cinema.	homework (already/yet) ?
QUESTION 3	QUESTION 4
Choose the right time signal and correct the	Choose the right time signal and correct the
form of the verb!	form of the verb!
The train (yet/just) (leave). What are	Jeanne (not call) her parents
we going to do now?	(since/for) last Christmas.
QUESTION 5	QUESTION 6
Choose the right time signal and correct the	Choose the right time signal and correct the
form of the verb!	form of the verb!
I (be) in England (for/since) more	Mike (just/since) (call). Can you call
than 2 weeks now.	him back please?
QUESTION 7	QUESTION 8
Choose the right time signal and correct the	Choose the right time signal and correct the
form of the verb!	form of the verb!
The tailor (not finish) the suit.	I (spend) (yet/already) my salary. And
(already/yet)	it's still two weeks before the payday.
QUESTION 9	QUESTION 10
Choose the right time signal and correct the	Choose the right time signal and correct the
form of the verb!	form of the verb!
We (be) here (for/since) 9 o'clock!	So far, it (rain) (since/for) 5 hours.
QUESTION 11	QUESTION 12
Choose the right time signal and correct the	Choose the right time signal and correct the
form of the verb!	form of the verb!
The police (not find) the criminal	I'm so full! I (just/yet) (eat) my lunch.
(already/yet).	

# APPENDIX 6: Lesson Plan & Materials for Experimental Group (1) – Question Cards

QUESTION 13	QUESTION 14
Choose the right time signal and correct the	Choose the right time signal and correct the
form of the verb!	form of the verb!
They (be) married (for/since) 25 years.	A: What time is Joanne leaving?
	B: Joanne (leave) (since/already) this
	place.
QUESTION 15	QUESTION 16
Choose the right time signal and correct the	Choose the right time signal and correct the
form of the verb!	form of the verb!
Maya (work) as a singer (since/for)	A: What's in the newspaper today
1989.	B: I don't know. I (not read) it
	(already/yet)
QUESTION 17	QUESTION 18
Choose the right time signal and correct the	Choose the right time signal and correct the
form of the verb!	form of the verb!
Ann (watch) (just/already) the film	Merry (keep) a diary (for/since) she was
twice.	10 years old.
QUESTION 19	QUESTION 20
Choose the right time signal and correct the	Choose the right time signal and correct the
form of the verb!	form of the verb!
The beaver (be) emblem for Canada	A: Are your friends here?
(for/since) many years.	B: Yes. They (yet/just) (arrive).

#### **APPENDIX 7:** Lesson Plan & Materials for Experimental Group (2)

#### EXPERIMENT GROUP (2)

### LESSON PLAN (2)

Subject	: English
Component	: Grammar
Class	: 3 <sup>rd</sup> grade of Junior High School
Semester	: 1 <sup>st</sup> Semester
Time allocated	: 2 x 40 minutes

#### A. Competence

- 1. Basic Competence:
  - Apply the formula of present perfect tense
  - Recall the formula of simple past tense
  - Compare the use of past simple and present perfect
- 2. Achievement Indicator:
  - ✓ Students are able to apply the formula of present perfect tense with the correct form of verb
  - $\checkmark$  Students are able to recall the formula of simple past tense
  - ✓ Students are able to distinguish the purpose of past simple and present perfect tense

#### **B.** Learning Materials

- Power point slides of present perfect tense and simple past tense
- Exercise for the tournament on present perfect tense and simple past tense
- Handouts of present perfect tense and simple past tense

#### C. Teaching Method & Techniques

- Method:
  - ✓ Cooperative Learning
- Technique:
  - ✓ Teams-Games-Tournament (TGT)

#### **D. Reference:**

• Studying English Grammar Through Exercises Book

#### APPENDIX 7: Lesson Plan & Materials for Experimental Group (2) <u>TEACHER'S NOTES</u>

Topic : Present Perfect Tense

Class : 3<sup>rd</sup> grade of junior high school

Semester : 1<sup>st</sup> semester

#### I. Learning Outcomes

- Students are able to apply the formula of present perfect tense with the correct form of verb
- Students are able to recall the formula of simple past tense
- Students are able to compare the use of past simple and present perfect tense

#### II. Pre Instructional Activities

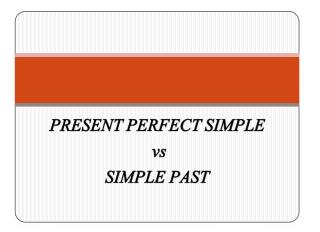
- The teacher gives warming up question
- The teacher will introduce the material by giving the students an example of present perfect tense compared with an example from simple past tense.

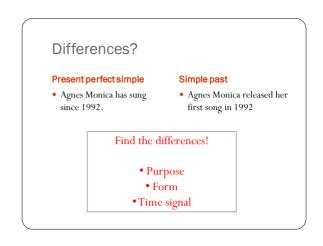
#### III. Whilst Instructional Activities

- The students will go to their home-team
- The teacher will ask the students to discuss the differences between present perfect simple and simple past tense
- The teacher will explain the purpose, forms, and time signal of both of the tenses
- The teacher will explain the way to distinguish present perfect simple and simple past tense
- The students will give each of the student an exercise to be discussed in their home-team

#### IV. Post Instructional Activities

- The students will be divided into their competition table and compete against members from other teams.
- Summarize the lesson today-Review
- The teacher ends the lesson

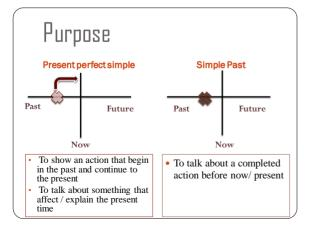


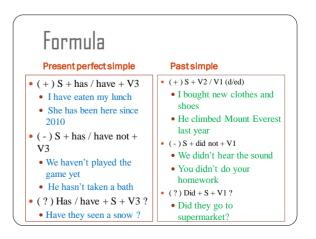



### Home Team Rules

- Each team will be given a handout
- Discuss the answer in the handout together with your teammates
- Help your team-mates to understand the material
- After the discussion time is up, you'll go to competition table against player from another group

TEAM 1	TEAM 2	TEAM 3	TEAM 4
22	28	4	8
30	12	27	18
9	16	36	26
15	13	29	32
TEAM 5	TEAM 6	TEAM 7	TEAM 8
34	35	2	5
20	3	21	33
24	31	19	23
6	7	10	25
TEAM 9			
1			
11	ТТ		
14	HO	me Te	am
37			

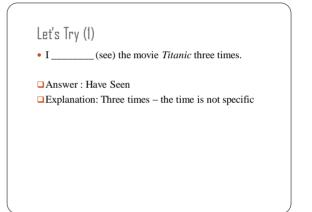






	Is it finish	ed?
Present Perfect Simple	I've seen 3 movies this week	This week has not finished yet
Past Simple	I saw 3 movies last week	Last week has finished
	Specific ti	me?
Present Perfect Simple	Specific ti She has already seen that film	me ? The time is not specific - we don't know when she saw the movie

How to Differentiate? Emphasis on action or result?				
Present perfect simple	I have bought a new bike	I want to express that I have new bike now		
Past Simple	I bought a new bike	Just telling what I did in the past		
	I bought a new bike			





• The Titanic \_\_\_\_\_ (sink) in 1912

Answer : Sank

Explanation : This action happened in specific time – in 1912

### Let's Try (3)

• Gerry \_\_\_\_\_ (fell) off from his bike 3 times this month

Answer : Has fallen

Explanation : The time period ("this month") hasn't finished yet

Let's Try (4) • Joji \_\_\_\_\_ (live) in Tokyo for five years, but he left in 1993. Answer : Lived • Explanation : It uses past simple because the action finished several years ago
Let's Try (5) • Somebody \_\_\_\_\_ (steal) my bicycle! Now I'll have to walk home. • Answer : Has stolen • Explanation : Because it affect the present time

Let's Try (6)

• Chika \_\_\_\_\_\_ (graduate) from university last July.

- Answer : Graduated
- Explanation : This action happened at a specific time in the past

### Let's Try (7)

• I \_\_\_\_\_ (walk) to work every day for the last six weeks!

Answer : Have walked

Explanation : The last six weeks means from 6 weeks ago until now

### Let's Try (8)

• When Brad was a child, he \_\_\_\_\_ (live) in Tokyo.

### Answer : Lived

Explanation : This action took place at a specific time in the past (when Brad was a child).

### Let's Try (9)

 I \_\_\_\_\_(lose) my key yesterday, so I couldn't get into the house. Finally, I found it in my jacket pocket.

Answer : Lost

Explanation : This action happened yesterday, and the key has now been found again.

Let's Try (10)

• Ouch! I \_\_\_\_\_ (cut) my finger!

Answer : I've cut

Explanation : It just happened and it affect the present – your finger is hurt

### **Competition Rules**

- On your competition table there are 20 question cards
- Pick one card and read the question aloud
- Answer the question. If you think the answer is incorrect, you can challenge it
- The answer is at the back of your card
- Student who answered the question correctly should keep the card
- In the end of competition, count how many cards that you've collected

Table 1	Table 2	Table 3	Table 4	Table 5
22	34	1	18	33
28	35	30	20	11
4	2	12	3	9
8	5	27	21	16
Table 6	Table 7	Table 8	Table 9	
36	19	13	7	1
26	23	29	10	1
24	14	32	25	1
31	15	6	37	1

# **APPENDIX 7:**

Lesson Plan & Materials for Experimental Group (2) – Home Team Exercise

# HOME-TEAM EXERCISE

	Name/ No/ Team :	
1.	I	(see) the movie <i>Titanic</i> three
	times.	
2.	The Titanic	(sink) in 1912
3.	Gerry	(fell) off from his bike 3 times
	this month	
4.	Joji	(live) in Tokyo for five years, but he
	left in 1993.	
5.	Somebody	(steal) my bicycle! Now I'll have to
	walk home.	
6.	Chika	(graduate) from
	university last July.	
7.	Ι	(walk) to work every day for
	the last six weeks!	
8.	When Brad was a child, he	
	(live) in Tokyo.	
9.	Ι	_(lose) my key yesterday, so I couldn't
	get into the house. Finally, I foun	d it in my jacket pocket.
10.	Ouch! I	(cut) my finger!

## APPENDIX 7: Lesson Plan & Materials for Experimental Group (2) – Question Cards

<ol> <li>We are now living on 72<sup>nd</sup> Street</li></ol>	2. James and his family
where we (stay) for	(live) in
two years.	Washington from 1990 to 2005.
<ol> <li>Mr. Adam (leave) Los</li></ol>	4. My teacher's name is Miss Amanda. I
Angeles last month and	(study) with
(stay) in London since then.	her for one year.
5. She (live) in Rio	6. I myself (study)
de Janeiro since 1998.	English since 2000
7. Jack (break) his arm when he (fall from his horse in 2005.	8. We ) (not see) you in the class last Friday.
9. A : When you (arrive) ? B : At 10 p.m. last night	10. How long you (know) Jill? I know you see her often.
11 they	12. Shakespeare (write)
(watch) any movie last night?	more than one hundred sonnets.
13. He (not go) to Germany when he (be) only 4 years old.	<ul> <li>14. His parents (not come) here for 3 months. He misses them so much.</li> </ul>
15. Lucy (break)	16. Miss Lea (teach)
her leg, so she can't come skiing.	for 10 years and she still enjoys it.
17. She (play) hockey when she was a student. But she (not like) it.	18 you ever (be) to Florence?
19. My brother (stop) smoking since he has a girlfriend.	20. When you (finish) your homework?

### EXPERIMENT GROUP (3)

## LESSON PLAN (3)

Subject	: English
Component	: Grammar
Class	: 3 <sup>rd</sup> grade of Junior High School
Semester	: 1 <sup>st</sup> Semester
Time allocated	: 2 x 40 minutes

## A. Competence

- 1. Basic Competence:
  - Apply the formula of present perfect tense
  - Compare the use of past simple and present perfect
  - Distinguish the past simple tense and present perfect tense
- 2. Achievement Indicator:
  - ✓ Students are able to apply the formula of present perfect tense with the correct form of verb
  - ✓ Students are able to compare the use of past simple tense and present perfect tense
  - ✓ Students are able to distinguish the past simple and present perfect tense

### **B.** Learning Materials

- Power point slides of present perfect tense and past simple tense
- Exercise for the tournament on present perfect tense and past simple tense
- Tournament materials: question cards and answers ; scoring paper

### C. Teaching Method & Techniques

- Method:
  - ✓ Cooperative Learning
- *Technique:* 
  - ✓ Teams-Games-Tournaments (TGT)

### **D. Reference:**

• www.englishexercises.org

### **APPENDIX 8:** Lesson Plan & Materials for Experimental Group (3)

### **TEACHER'S NOTES**

- Topic : Present Perfect Tense
- Class : 3<sup>rd</sup> grade of junior high school
- Semester : 1<sup>st</sup> semester

### I. Learning Outcomes

- Students are able to apply the formula of present perfect tense with the correct form of verb
- Students are able to compare the use of past simple tense and present perfect tense
- Students are able to distinguish the past simple tense and present perfect tense

### II. Pre Instructional Activities

 $\circ$  The teacher will introduce the topic for the meeting

### III. Whilst Instructional Activities

- The students will go to their home-team and analyze the differences from the example given by the teacher
- The teacher will recall the purpose, formulas, and time signal of present perfect tense
- The teacher will explain the differences between past simple tense and present perfect tense
- The teacher will give each of students an exercise to be discussed in the hometeam

### IV. Post Instructional Activities

- The teacher will call every member of the group to compete with another members from another groups to compete on the tournament table
- Summarize the lesson-Review
- The teacher ends the lesson

Appendix 8: Lesson Plan & Materials for Experimental Group (3)

### **PRESENT PERFECT SIMPLE**

VS

SIMPLE PAST				

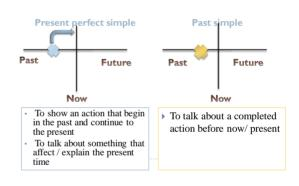
### Home Team Rules

- Each team will be given a handout
- Discuss the answer in the handout together with your team-mates
- Help your team-mates to understand the material
- After the discussion time is up, you'll go to competition table against player from another group

#### Home Team

TEAM I	TEAM 2	TEAM 3	TEAM 4
22	28	44	8
30	12	27	18
9	16	36	26
15	13	29	32
TEAM 5	TEAM 6	TEAM 7	TEAM 8
34	35	2	5
20	3	21	33
24	31	19	23
6	7	10	25
TEAM 9	]		
I			
11	1		
14			
37			

# Purpose



# Formula

#### **Present perfect simple Past simple** ▶ (+) S + V2 / V1 (d/ed) ▶ (+) S + has / have + V3 I bought new clothes and shoes ▶ I have eaten my lunch He climbed Mount Everest last ▶ She has been here since 2010 vear ▶ (-) S + has / have not + V3 ▶ (-) S + did not + V1 We haven't played the game We didn't hear the sound yet > You didn't do your homework He hasn't taken a bath (?) Did + S + V1 ? ▶ (?) Has / have + S + V3? Did they go to supermarket? ▶ Have they seen a snow ? Did your dog escape from the ▶ Has it drunk the vitamin yet? cage?

Time Signal(s)	
Present perfect tense	Past simple
→ Just	Yesterday
▶ For	▶ Ago
▹ Since	▶ In 1990 / 2003 / etc
Already	The other day
▶ Yet	▶ Last

### Appendix 8: Lesson Plan & Materials for Experimental Group (3)

# How to Differentiate?

Is it finished ?				
Present Perfect Simple	I've seen 3 movies this week	This week has not finished yet		
Past Simple	I saw 3 movies last week	Last week has finished		

	Specific ti	me?
Present Perfect Simple	She has already seen that film	The time is not specific – we don't know when she saw the movie
Past Simple	She saw that film on Thursday	The time is specific

# How to Differentiate?

Present perfect simple	I have bought a new bike	I want to express that I have new bike now
Past Simple	I bought a new bike	Just telling what I did in the past

# Let's Try

### GAVIN'S SICK DAY

Gavin (call) \_\_\_\_\_\_\_^1 in sick to work on Monday. His boss was frustrated and said, "You (call) <u>have called</u> 2 in sick four times this month." Gavin replied, "I'm sorry. I (catch) \_\_\_\_\_\_\_\_3 a cold from my son. He (start) \_\_\_\_\_\_\_\_4 daycare last month and he (be) \_\_\_\_has been \_\_\_\_5 sick since then. I am a good employee and last year I (not take) \_\_\_\_\_\_6 one sick day." Gavin's boss said, "It's true. You (be) <u>have been</u><sup>7</sup> a good employee. You (do) <u>have done</u><sup>8</sup> your work on time and you (bring) <u>have brought</u><sup>9</sup> the company a lot of business since the beginning."

Gavin said, "Last week I (show)

showed	<sup>10</sup> Tina a	all the proje	ects I have been
working on. She	(say)	said	<sup>11</sup> she can help
me. She (work) _	has worked	$^{12}$ on man	y similar
projects since she	(be)	was	<sup>13</sup> hired."
Gavin boss replie	d, "Okay.	Get lots of	rest and we'll
see you tomorrow	."		

### **Competition Rules**

- > On your competition table there are 20 question cards
- > Pick one card and read the question aloud
- Answer the question. If you think the answer is incorrect, you can challenge it
- > The answer is at the back of your card
- Student who answered the question correctly should keep the card
- In the end of competition, count how many cards that you've collected

### Competition Team

Table I	Table 2	Table 3	Table 4	Table 5
22	34	I	18	33
28	35	30	20	П
4	2	12	3	9
8	5	27	21	16

Table 6	Table 7	Table 8	Table 9
36	19	13	7
26	23	29	10
24	14	32	25
31	15	6	37

# APPENDIX 8: Lesson Plan & Materials for Experimental Group (3) – Home Team Exercise

HOME-TEAM EXERCISE

Name/ No/ Team : \_\_\_\_\_

# **GAVIN'S SICK DAY**

Gavin (call) \_\_\_\_\_\_<sup>1</sup> in sick to work on Monday. His boss was frustrated and said, "You (call) \_\_\_\_\_\_<sup>2</sup> in sick four times this month." Gavin replied, "I'm sorry. I (catch) \_\_\_\_\_<sup>3</sup> a cold from my son. He (start) \_\_\_\_\_<sup>4</sup> daycare last month and he (be) \_\_\_\_\_<sup>5</sup> sick since then. I am a good employee and last year I (not take) \_\_\_\_\_<sup>6</sup> one sick day." Gavin's boss said, "It's true. You (be) \_\_\_\_<sup>7</sup> a good employee. You (do) \_\_\_\_\_<sup>8</sup> your work on time and you (bring) \_\_\_\_<sup>9</sup> the company a lot of business since the beginning." Gavin said, "Last week I (show) \_\_\_\_\_<sup>10</sup> Tina all the projects I have been working on. She (say) \_\_\_\_<sup>11</sup> she can help me. She (work) \_\_\_\_<sup>12</sup> on many similar projects since she (be) \_\_\_\_\_<sup>13</sup> hired." Gavin boss replied,

"Okay. Get lots of rest and we'll see you tomorrow."

## APPENDIX 8: Lesson Plan & Materials for Experimental Group (3) – Question Cards

Jim (have) <sup>1</sup> three accidents this year.
The most recent accident (happen)2 yesterday.
A woman (crash) <sup>3</sup> into his car in the parking lot of the grocery store.
The woman (get)4 out of her car and (yell)5 at Jim.
She (be) <sup>6</sup> very angry.
She said, "I'm an excellent driver. I (never have) <sup>7</sup> an accident before. This is your fault."
When Jim (get) <sup>8</sup> home, his wife (be) <sup>9</sup> upset.

## APPENDIX 8: Lesson Plan & Materials for Experimental Group (3) – Question Cards

She said, "It (cost) after your last accident.	<sup>10</sup> us \$800 to repair the car
I'm really worried that you _ driver."	<sup>11</sup> (become) a bad
Jim insisted, "It (not be)	<sup>12</sup> my fault.
The other driver (drive) and then she (hit)	<sup>13</sup> through a stop sign <sup>14</sup> me.
I (be)	<sup>15</sup> very careful since the last accident.
This (be)	<sup>16</sup> the worst day! I'm going to bed!"

### APPENDIX 9: CONTROL GROUP TREATMENTS INDIVIDUAL TEST SCORES

T	TREATMENT SCORE				
No	T1	T2	T3		
1	100	100	100		
2	100	85	100		
3	77.5	90	100		
4	85	85	87.5		
5	70	30	81		
6	72.5	72.5	81		
7	95	92.5	94		
8	90	70	94		
9	90	70	81		
10	65	87.5	94		
11	85	27.5	25		
12	25	82.5	100		
13	100	80	94		
14	100	95	94		
15	90	100	100		
16	75	52.5	87.5		
17	37.5	80	75		
18	50	40	69		
19	100	95	100		
20	60	40	87.5		
21	100	100	100		
22	30	75	87.5		
23	82.5	23	75		
24	35	70	87.5		
25	70	90	100		
26	100	100	100		
27	60	55	81		
28	90	70	100		
29	85	87.5	87.5		
30	75	55	75		
31	45	72.5	69		
32	85	72.5	87.5		
33	90	90	100		
34	5	А	100		
35	75	А	А		
36	100	75	100		
37	37	95	87.5		

### **APPENDIX 10:** CONTROL GROUP TREATMENTS INDIVIDUAL TEST SCORES

HT 1	<b>T1</b>	T2	Т3
22	40	40	50
30	30	40	60
9	30	30	30
15	20	50	60
	30	40	50

HT 4	<b>T1</b>	T2	Т3
8	40	40	50
18	60	40	40
26	30	40	30
32	30	20	50
	40	35	42.5
TOTAL	39.17		

#### HT 7 **T1 T2 T3** 52.5 37.5

#### TOTAL

TOTAL	39.1

HT 2	T1	T2	T3
28	40	40	30
12	60	30	40
16	40	60	20
13	60	50	30
	50	45	30

HT 5	T1	T2	Т3
34	30	40	60
20	40	40	40
24	40	40	0
6	30	30	40
	35	37.5	35
TOTAL	35.83		

**T1** 

#### HT 8 **T1 T2 T3** 36.67

### TOTAL

TOTAL

HT 9	T1	T2	Т3
1	40	60	30
11	60	40	50
14	50	20	30
37	30	20	30
	45	35	35

**TOTAL** 41.67

HT 3	<b>T1</b>	T2	Т3
4	40	40	20
27	20	30	30
36	60	40	60
29	40	50	30
	40	40	35
TOTAL	38.33		

#### 32.5 TOTAL 37.5

HT 6

**T2** 

**T3** 

**TOTAL** 38.33

### APPENDIX 11: GAIN SCORES (CONTROL & EXPERIMENTAL GROUPS) & T-TEST

]	EXPERIMENT GROUP			
NO	PRE	POST	GS	
1	32	72	40	
2	38	78	40	
3	80	85	5	
4	77	93	16	
5	23	83	60	
6	13	83	70	
7	38	93	55	
8	88	100	12	
9	17	45	28	
10	28	73	45	
11	10	83	73	
12	57	88	31	
13	18	77	59	
14	0	58	58	
15	25	75	50	
16	62	62	0	
18	37	97	60	
19	32	73	41	
20	22	93	71	
21	87	98	11	
22	87	93	6	
23	73	83	10	
25	67	80	13	
26	35	98	63	
27	25	27	2	
28	80	90	10	
29	28	75	47	
30	12	88	76	
31	23	72	49	
32	22	73	51	
33	37	85	48	
34	65	85	20	
35	37	83	46	
36	15	85	70	
37	10	13	3	
	40.00	78.26	38.26	

	CONTROL GROUP			
NO	PRE	POST	GS	
1	90	97	7	
2	63	82	19	
3	15	70	55	
4	32	92	60	
5	3	20	17	
6	48	55	7	
7	90	90	0	
8	38	82	44	
9	43	92	49	
10	30	63	33	
11	32	43	11	
12	63	82	19	
13	70	90	20	
14	40	92	52	
15	72	88	16	
16	23	65	42	
17	45	67	22	
18	23	30	7	
19	93	93	0	
20	60	83	23	
21	87	90	3	
22	43	58	15	
23	80	85	5	
24	23	85	62	
25	43	90	47	
26	90	97	7	
27	25	28	3	
28	65	92	27	
29	90	95	5	
30	28	67	39	
31	42	68	26	
32	55	65	10	
33	82	92	10	
36	90	93	3	
37	80	90	10	
	54.17	76.31	22.14	

### APPENDIX 11: GAIN SCORES (CONTROL & EXPERIMENTAL GROUPS) & T-TEST

t-Test: Two-Sample Assuming Unequal Variances

	Variable 1	Variable 2
Mean	38.25714286	22.14285714
Variance	585.4319328	351.0672269
Observations	35	35
Hypothesized Mean Difference	0	
df	64	
t Stat	3.115239105	
P(T<=t) one-tail	0.001375046	
t Critical one-tail	1.669013026	
P(T<=t) two-tail	0.002750091	
t Critical two-tail	1.997729633	

t stat > t critical two-tail : reject Ho 3.115 > 1.998 p value < 0.05 : reject Ho 0.002 < 0.05